

Production and design: India Humphreys, Toynbee Editorial Services Editorial: Sufang Brassington, Richard Peacock Illustrations: Shutterstock, Global Blended Learning Audio recording: Wired Studios Ltd.

#### Published by GLOBAL ELT LTD www.globalelt.co.uk email: orders@globalelt.co.uk

**GLOBAL ELT LTD 2022** 

Every effort has been made to trace the copyright holders and we apologise in advance for any unintentional omission. We will be happy to insert the appropriate acknowledgements in any subsequent editions.

All rights reserved. No part of this publication may be reproduced, stored in a retrieval system, or transmitted in any form or by any means, electronic, mechanical, photocopying, recording or otherwise, without the prior permission in writing of the Publisher. Any person who does any unauthorised act in relation to this publication may be liable to criminal prosecution and civil claims for damages.

A catalogue record of this book is available from the British Library.


#### **Components:**

- Student's Book ISBN: 9781781649657
- Overprinted Edition with Answers ISBN: 9781781649664
- Self-Study Edition ISBN: 9781781649671
- Audio CDs ISBN: 9781781649688

## Contents



Section 1	What's your school like?	page 6
Section 2	Let's go to the funfair!	page 30
Section 3	Let's go to London!	page 70



A1

### Meet the children ...









# at Summer Camp!





A1

## Section 1

#### Contents

1. Has she got a r	uler?	8
2. I haven't got ar	ny scissors.	10
3. Your bag is bet	ter than mine. 1	12
4. Who's the talle	st? 1	3
5. There are nine	chairs. 1	14
6. There's a pen o	on the desk. 1	16
7. He's at the from	it on the left. 1	17
8. It's more than '	100 years old. 1	8
9. I must wear a u	iniform. 2	23
10. We have lunch	at school. 2	24
<b>11.</b> Is there writing	y on the board? 2	25
12. All about schoo	ol! 2	26
Test day!	2	27

# Vocabulary themes Clothes Colours Food and drink School Time






# What's your school like?





1. Listen to the teacher and point.

Detailed answers can be found in the Teacher's book.




A1

# Look at Barbara's rucksack. ① ① Listen and answer the questions.

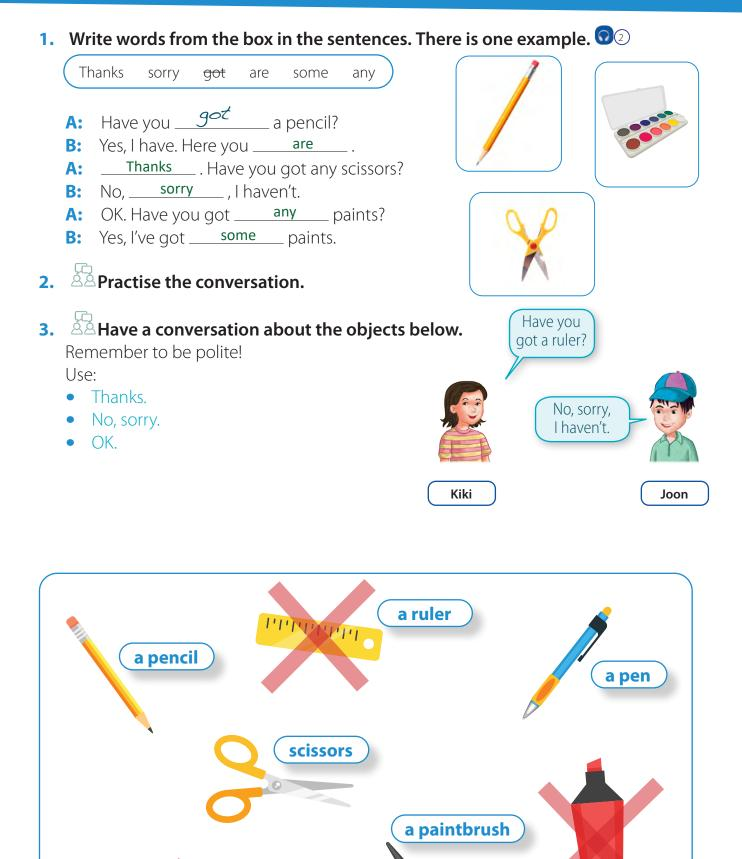
Example: You hear: Has she got a ruler? You say: Yes, she has.





3. 🖉 Work in pairs. How many things can you remember from the rucksack? Close your book. Tell your partner.

# <sup>2</sup> I haven't got any scissors.



a highlighter

paints

A1

- **4. O3Listen. Find Ali's rucksack.** Ali's rucksack is red.
- Work in pairs. Which rucksacks have got these objects?
   Example: Which rucksacks have got scissors?
   The red rucksack and the green rucksack.



scissors	paints pencils
a ruler	paintbrushes
pens	highlighters

#### Magic time!

#### 1. O₄Look and listen. Tick (✓) in the correct column.

#### 2. Say the sentences.

- a. This lesson is long.
- **b.** This writing is wrong.
- c. Look left and look right.
- d. Listen and read.

#### 3. SWork in pairs.

A: Say one word from each row below.

**B:** Which word do you hear? Say 1 or 2.

1	2
long	wrong
light	right
lead	read
play	pray







<sup>3</sup>Your bag is better than mine.

Read the conversation. Choose the right words and write them on the lines. There is one example.





<b>A:</b>		e: you like bag? , it's great.	my	me	mine
1.		l like <u>yours</u> . Really?	your	yours	you
2.		Yes. It's <u>very</u> nice. Thank you.	too	a lot	very
3.	A: B:	I think your bag is <u>better</u> than mine. Why?	good	better	best
4.	A: B:	Because it's red. Red is the <u>nicest</u> colour. I like red, too.	nice	nicer	nicest
5.	A: B:	So, I <u>give</u> you my bag and you give me yours. OK. Here you are.	give	giving	gives
6.		Thanks. But your bag is bigger <u>than</u> mine. Yes, it is.	than	then	that

B: And it's newer. Thanks!

#### Tip!

#### Look at the three books.

- The blue book is **big**.
- The green book is **bigger** than the blue book.
- The yellow book is **the biggest**.



#### Look at the three tests.

- 8 out of 10 is **good**.
- 9 out of 10 is **better** than 8.
- 10 out of 10 is **the best**.

# Who's the tallest?

Questions	Yuko	Victor	Ali	Minh	Kiki
How old?	9	11	9	9	10
How tall?	1.28	1.42	1.25	1.32	1.30
How many brothers?	3	0	1	0	1
How many sisters?	0	1	3	0	1

1. The children at Summer Camp did a survey yesterday. Look at the information about the children. Choose a word from the box. Write the correct word next to the numbers 1–10. There is one example.

bigger	bigge	st	older	oldest	shorte	r shortest
sm	aller	smal	lest	taller	tallest	younger

Victor is the <u>oldest</u>. Kiki is (1) <u>younger</u> than Victor but she is (2) <u>older</u> than Yuko, Ali and Minh.

Victor is the (3) <u>tallest</u>, too. Minh is (4) <u>shorter</u> than Victor but she is

(5) <u>taller</u> than Kiki and Yuko. Ali is the (6) <u>shortest</u>.

Ali has the (7) <u>biggest</u> family. He has one brother and three sisters. Yuko's family is (8) <u>smaller</u> than Ali's but it's (9) <u>bigger</u> than Kiki's.

Minh has the (10) <u>smallest</u> family. She does not have any brothers or sisters.

#### 2. Work in groups.

#### Ask and answer. Find out ...

- Who's taller / shorter than you?
- Who's older / younger than you?
- Who has got a bigger / smaller family?
- Who's the tallest / the shortest?
- Who's the oldest / the youngest?
- Who's got the biggest family?

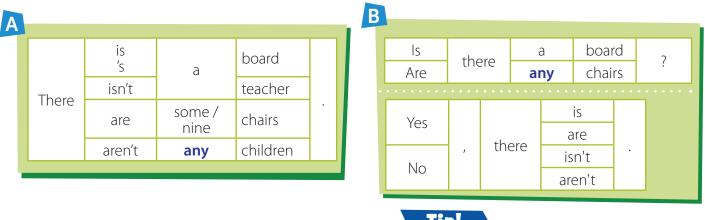
A1

# <sup>5</sup> There are nine chairs.



#### There is ... / There are ...

1. Look at Tables A and B. 👽 SListen.



#### Tip!

- Look! We use **any** with:
- negatives and plurals
- questions and plurals

### 2. Look at the picture on the left. Tick ( $\checkmark$ ) for each pair below. There are two examples. $\textcircled{O}^{\textcircled{G}}$

a board 🖌	some boards	
a chair	some chairs	
a bookcase 🖌	some bookcases	
a desk	some desks	
a door	some doors	
a window 🖌	some windows	

#### 3. Count these items in the picture. Write the numbers in the circles.

- (9) desk(s) or 10 with the teacher's desk
- 8 chair(s) or 9 with the teacher's chair
- 1 window(s)
- (1) door(s)
- (2) rucksack(s)
- 4. A Work in pairs. Talk about the picture.

Student A: Say three sentences about the classroom. Use sentences from Table A.
Student B: Look at the picture on the left. Check your partner's sentences.
Example: A: There's a board. There are 9 chairs.
B: Yes!

## 5. Work in pairs. Look at Table B. Ask and answer about your classroom with words from the box.

a teacher children pens a computer scissors

Example: A: Is there a teacher? B: No, there isn't.